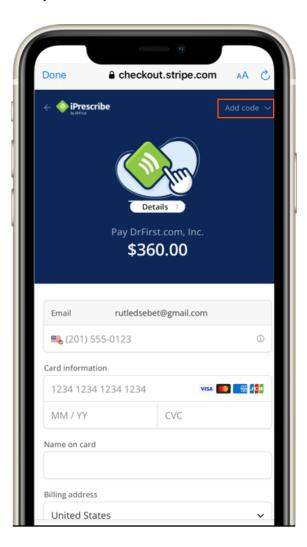


Using Your Association's Promo Code: Mobile and Desktop Instructions

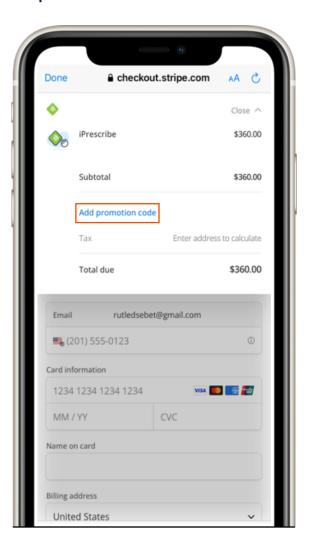
New iPrescribe users can enter your association's promo code for one-year free access The promo code for Harbor members: HDS

Instructions for Mobile and Web Browser

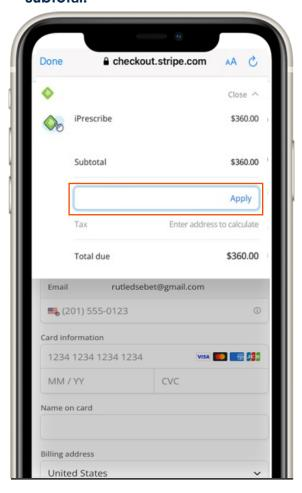
STEP 1: In the upper right corner, select drop-down for "Add code."



STEP 2: Click the button for "Add promotion code."

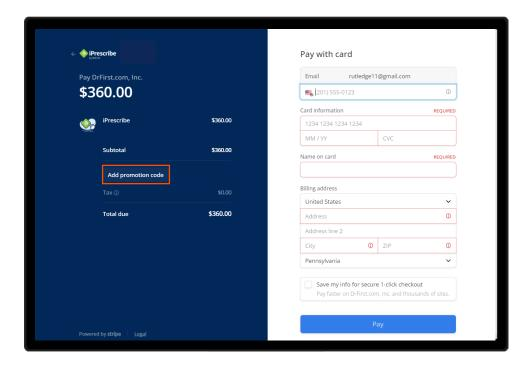


STEP 3: Add promo code HDS and click "Apply." Discount will automatically be applied to the subtotal.

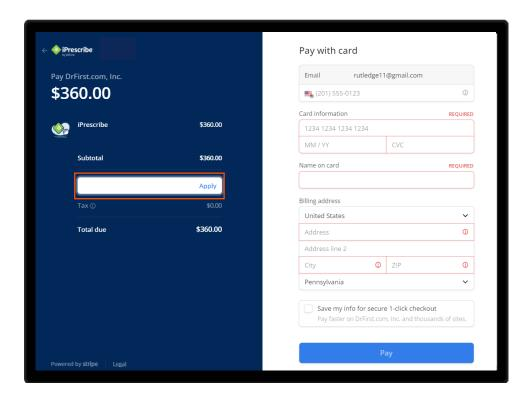


Instructions for Desktop Browser

STEP 1: Click "Add promotion code."



STEP 2: Add the promo code HDS and click "Apply." Discount will automatically be applied to the subtotal.



NEED HELP? Go to https://help.drfirst.com/hc/en-us/categories/360006071173-iPrescribe